

# PeachCare for Kids® Program

CAHPS® 5.0
Child Medicaid
Summary Report

June 2016



## PeachCare for Kids® Program

# CAHPS® 5.0 Child Medicaid Summary Report June 2016

**Introduction.** The CAHPS® 5.0H Survey is a comprehensive tool for assessing parents'/caregivers' experiences with PeachCare for Kids® Program's (PCK Program) services for children. This report is designed to allow the Medicaid program to look at summaries of members' experiences using two types of presentation. First, this executive summary presents a brief description of the survey methodology, a graphic presentation of key results for rating questions and composites, and a sample disposition. Second, member responses are presented by question, including information about the response options used for scoring achievements. A copy of the questionnaire is found as an appendix.

Assessing consumers' experience in this report is accomplished with the use of achievement scores and composite scores. Member responses to survey questions are summarized as achievement scores. Responses indicating a positive experience are labeled as achievements, and an achievement score is computed equal to the proportion of responses qualifying as achievements. The lower the achievement score, the greater the need for the Medicaid program to improve. Composite scores are built from achievements for groups of survey items that make up broad domains of members' experience: Getting Needed Care, Getting Care Quickly, How Well Doctors Communicate, Customer Service, and Shared Decision Making.

#### Results

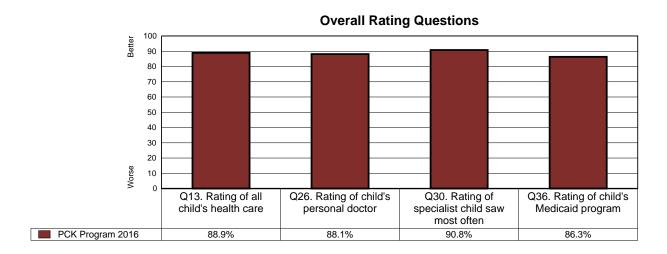
This report summarizes the findings of the child Medicaid 5.0 CAHPS survey conducted for PCK Program. Attempts were made to survey 1650 member households by mail and telephone during the period February 9, 2016 through April 26, 2016, using a mixed-mode procedure and standard questionnaire. The survey procedure and questionnaire were developed jointly by the Agency for Healthcare Research and Quality (AHRQ) and the National Committee for Quality Assurance (NCQA).

The survey drew as potential respondents the parents or caretakers of child members of PCK Program who were continuously enrolled in the plan for at least 6 months as of November 30, 2015, with no more than one enrollment gap of 45 days or less. From this sample frame, a random sample of 1650 cases was drawn. The survey was offered in English and Spanish. Questionnaires were considered complete if respondents did not answer 'No' to Q1 and provided valid responses to at least three out of five key questions throughout the questionnaire, as per NCQA's 2016 completeness requirements. Complete interviews were obtained from 568 PCK Program members, and the response rate was 35.7%.

**Copyright Notice:** DataStat has created the format and organization of this report and retains that as its sole property, holds the copyright on that portion of the report and conveys no interest in that portion of the report. Users of this report expressly agree not to copy or otherwise disseminate the format or organization which are DataStat's sole property without DataStat's written permission.

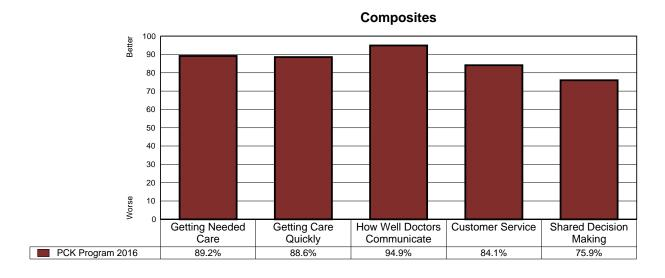
#### SUMMARY OF OVERALL RATING QUESTIONS

Four rating questions assess overall consumer satisfaction with health care, personal doctor, specialist seen most often, and program. Response options for overall rating questions range from 0 (worst) to 10 (best). In the table below, ratings of 8, 9, or 10 are considered achievements, and the achievement score is presented as the proportion of members whose response was an achievement.



#### SUMMARY OF COMPOSITES

A composite score is calculated for each of five domains of member experience: Getting Needed Care, Getting Care Quickly, How Well Doctors Communicate, Customer Service, and Shared Decision Making. The composite scores provide a summary assessment of how the plan performed across the domain. In the table below, proportions of positive responses are reported as achievement scores. Responses of "Yes" are considered achievements for the Shared Decision Making composite. For all other composites, responses of "Usually" or "Always" are considered achievements.



## **Sample Disposition**

|   | PCK Program 2016 |
|---|------------------|
| First mailing - sent  | 1650             |
| *First mailing - usable survey returned                       | 228              |
| Second mailing - sent   | 1436             |
| *Second mailing - usable survey returned                      | 157              |
| *Phone - usable surveys                                       | 183              |
| Total - usable surveys  | 568              |
| †Ineligible: According to population criteria‡                | 45               |
| †Ineligible: Language barrier                                 | 13               |
| †Ineligible: Deceased   | 0                |
| †Ineligible: Mentally or physically unable to complete survey | 0                |
| Invalid address and phone number                              | 9                |
| Refusal   | 39               |
| Incomplete survey - mail or phone                             | 33               |
| Adjusted Response Rate  | 35.7%            |

<sup>\*</sup>Included in response rate numerator

Note: Adjusted Response Rate = Total Usable Surveys / Total Eligible Cases

<sup>†</sup>Excluded from adjusted response rate denominator

<sup>‡</sup>Population criteria: The designated respondent must be enrolled in the health plan and meet the age requirements of the survey methodology.

Q1. Our records show that your child is now in PeachCare for Kids® Program. Is that right?

|              | PCK Prog<br>N 2016 | PCK Program N 2016 % |  |
|--------------|--------------------|----------------------|--|
| Yes          | 560                | 100.0%               |  |
| No           | 0                  | 0.0%                 |  |
| Total        | 560                | 100.0%               |  |
| Not Answered | 8                  |                      |  |

#### Your Child's Health Care in the Last 6 Months

Q3. In the last 6 months, did your child have an illness, injury or condition that needed care right away in a clinic, emergency room or doctor's office?

|              | PC<br>N | PCK Program N 2016 % |  |
|--------------|---------|----------------------|--|
| Yes          | 16      | 4 29.0%              |  |
| No           | 40      | 1 71.0%              |  |
| Total        | 56      | 5 100.0%             |  |
| Not Answered | ;       | 3                    |  |

Q4. In the last 6 months, when your child needed care right away, how often did your child get care as soon as he or she needed?

|                    | PCK Program         |                      |  |
|--------------------|---------------------|----------------------|--|
|                    | N 2016 %            |                      |  |
| Never              | 2                   | 1.3%                 |  |
| Sometimes          | 12                  | 8.1%                 |  |
| <b>○</b> Usually   | 19 1.               | 2.8%                 |  |
| Always             | 116 7               | 7.9%                 |  |
| Total              | 149 10              | 0.0%                 |  |
| Not Answered       | 15                  |                      |  |
| Reporting Category | Getting Care Quickl | Getting Care Quickly |  |
| Achievement Score  | 90.6%               | 90.6%                |  |

Q5. In the last 6 months, did you make any appointments for a check-up or routine care for your child at a doctor's office or clinic?

|              | PCK Program N 2016 % | PCK Program N 2016 % |  |
|--------------|----------------------|----------------------|--|
| Yes          | 389 69               | .1%                  |  |
| No           | 174 30.              | .9%                  |  |
| Total        | 563 100              | .0%                  |  |
| Not Answered | 5                    |                      |  |

### Your Child's Health Care in the Last 6 Months (continued)

Q6. In the last 6 months, when you made an appointment for a check-up or routine care for your child at a doctor's office or clinic, how often did you get an appointment as soon as your child needed?

|                    | PCK Program          |       |        |
|--------------------|----------------------|-------|--------|
|                    | N                    | 2016  | %      |
| ● Never            | 3                    | 3     | 0.8%   |
| ● Sometimes        | 38                   | 3     | 10.6%  |
| ● Usually          | 71                   | 1     | 19.8%  |
| Always             | 246                  | ĵ     | 68.7%  |
| Total              | 358                  | 3     | 100.0% |
| Not Answered       | 31                   | 1     |        |
| Reporting Category | Getting Care Quickly |       |        |
| Achievement Score  |                      | 88.5% |        |

Q7. In the last 6 months, not counting the times your child went to an emergency room, how many times did he or she go to a doctor's office or clinic to get health care?

|                  | PCK Program |        |
|------------------|-------------|--------|
|                  | N 2016      | %      |
| None             | 146         | 26.4%  |
| 1 time           | 181         | 32.7%  |
| 2                | 112         | 20.2%  |
| 3                | 61          | 11.0%  |
| 4                | 21          | 3.8%   |
| 5 to 9           | 26          | 4.7%   |
| 10 or more times | 7           | 1.3%   |
| Total            | 554         | 100.0% |
| Not Answered     | 14          |        |

Q8. In the last 6 months, did you and your child's doctor or other health provider talk about specific things you could do to prevent illness in your child?

|                    | P<br>N | PCK Program N 2016 % |        |
|--------------------|--------|----------------------|--------|
| • Yes              | 2      | 68                   | 67.3%  |
| No                 | 1      | 30                   | 32.7%  |
| Total              | 3      | 98                   | 100.0% |
| Not Answered       |        | 10                   |        |
| Reporting Category |        | Single Items         |        |
| Achievement Score  |        | 67.3%                |        |

## Your Child's Health Care in the Last 6 Months (continued)

Q9. In the last 6 months, did you and your child's doctor or other health provider talk about starting or stopping a prescription medicine for your child?

|              | PCK Pro | PCK Program N 2016 % |  |
|--------------|---------|----------------------|--|
| Yes          | 101     | 25.6%                |  |
| No           | 294     | 74.4%                |  |
| Total        | 395     | 100.0%               |  |
| Not Answered | 13      |                      |  |

Q10. Did a doctor or other health provider talk about the reasons you might want your child to take a medicine?

|                    | PCK Prog<br>N 2016 | PCK Program<br>N 2016 % |  |
|--------------------|--------------------|-------------------------|--|
| ● Yes              | 93                 | 92.1%                   |  |
| No                 | 8                  | 7.9%                    |  |
| Total              | 101                | 100.0%                  |  |
| Not Answered       | 0                  |                         |  |
| Reporting Category | Shared Decision    | Shared Decision Making  |  |
| Achievement Score  | 92.1%              | 92.1%                   |  |

Q11. Did a doctor or other health provider talk about the reasons you might not want your child to take a medicine?

|                    | PCK Program N 2016 %   |        |
|--------------------|------------------------|--------|
| ● Yes              | 61                     | 60.4%  |
| ●No                | 40                     | 39.6%  |
| Total              | 101                    | 100.0% |
| Not Answered       | 0                      |        |
| Reporting Category | Shared Decision Making |        |
| Achievement Score  | 60.4%                  |        |

Q12. When you talked about your child starting or stopping a prescription medicine, did a doctor or other health provider ask you what you thought was best for your child?

|                    |           | PCK Program N 2016 %   |  |
|--------------------|-----------|------------------------|--|
| Yes                | 75        | 75.0%                  |  |
| No                 | 25        | 25.0%                  |  |
| Total              | 100       | 100.0%                 |  |
| Not Answered       | 1         |                        |  |
| Reporting Category | Shared De | Shared Decision Making |  |
| Achievement Score  | 75        | 75.0%                  |  |

## Your Child's Health Care in the Last 6 Months (continued)

Q13. Using any number from 0 to 10, where 0 is the worst health care possible and 10 is the best health care possible, what number would you use to rate all your child's health care in the last 6 months?

|                            | PCK Program |         |        |
|----------------------------|-------------|---------|--------|
|                            | N           | 2016    | %      |
| Worst health care possible | C           | )       | 0.0%   |
| <b>●</b> 1                 | С           | )       | 0.0%   |
| <b>○</b> 2                 | 1           |         | 0.3%   |
| <b>3</b>                   | 3           | 3       | 0.8%   |
| <u>4</u>                   | 1           |         | 0.3%   |
| <u>5</u>                   | 3           | 3       | 0.8%   |
| <u>6</u>                   | 9           | )       | 2.3%   |
| <u>7</u>                   | 27          | 7       | 6.8%   |
| <u>8</u>                   | 72          | 2       | 18.2%  |
| <b>0</b> 9                 | 96          | 3       | 24.2%  |
| Best health care possible  | 184         | 1       | 46.5%  |
| Total                      | 396         | 3       | 100.0% |
| Not Answered               | 12          | 2       |        |
| Reporting Category         |             | Ratings |        |
| Rating (8, 9 and 10)       |             | 88.9%   |        |

Q14. In the last 6 months, how often was it easy to get the care, tests, or treatment your child needed?

|                    | PCK Progr      | PCK Program N 2016 % |  |
|--------------------|----------------|----------------------|--|
| Never              | 6              | 1.5%                 |  |
| ● Sometimes        | 32             | 8.2%                 |  |
| ● Usually          | 102            | 26.2%                |  |
| Always             | 250            | 64.1%                |  |
| Total              | 390            | 100.0%               |  |
| Not Answered       | 18             |                      |  |
| Reporting Category | Getting Needed | Getting Needed Care  |  |
| Achievement Score  | 90.3%          | 90.3%                |  |

### Your Child's Personal Doctor

Q15. A personal doctor is the one your child would see if he or she needs a check-up, has a health problem, or gets sick or hurt. Does your child have a personal doctor?

|              | PCK Program N 2016 % | 6     |
|--------------|----------------------|-------|
| Yes          | 528                  | 93.3% |
| No           | 38                   | 6.7%  |
| Total        | 566 10               | 00.0% |
| Not Answered | 2                    |       |

### Your Child's Personal Doctor (continued)

Q16. In the last 6 months, how many times did your child visit his or her personal doctor for care?

|                  | PCK Prog<br>N 2016 | PCK Program |  |
|------------------|--------------------|-------------|--|
| None             | 116                | 23.3%       |  |
|                  |                    |             |  |
| 1 time           | 206                | 41.4%       |  |
| 2                | 98                 | 19.7%       |  |
| 3                | 41                 | 8.2%        |  |
| 4                | 19                 | 3.8%        |  |
| 5 to 9           | 13                 | 2.6%        |  |
| 10 or more times | 5                  | 1.0%        |  |
| Total            | 498                | 100.0%      |  |
| Not Answered     | 30                 |             |  |

Q17. In the last 6 months, how often did your child's personal doctor explain things about your child's health in a way that was easy to understand?

|                    | PCK Program   |       |        |
|--------------------|---------------|-------|--------|
|                    | N             | 2016  | %      |
| ● Never            | (             | 3     | 0.8%   |
| ● Sometimes        | 10            | 3     | 3.4%   |
| ● Usually          | 58            | 3     | 15.3%  |
| Always             | 306           | 3     | 80.5%  |
| Total              | 380           | )     | 100.0% |
| Not Answered       | 7 :           | 2     |        |
| Reporting Category | Communication |       |        |
| Achievement Score  |               | 95.8% |        |

Q18. In the last 6 months, how often did your child's personal doctor listen carefully to you?

|                         | PCK Prog<br>N 2016 | gram<br>%     |  |
|-------------------------|--------------------|---------------|--|
| <ul><li>Never</li></ul> | 2                  | 0.5%          |  |
| Sometimes               | 13                 | 3.4%          |  |
| <b>○</b> Usually        | 55                 | 14.4%         |  |
| Always                  | 312                | 81.7%         |  |
| Total                   | 382                | 100.0%        |  |
| Not Answered            | 0                  |               |  |
| Reporting Category      | Communica          | Communication |  |
| Achievement Score       | 96.1%              | ,             |  |

### Your Child's Personal Doctor (continued)

Q19. In the last 6 months, how often did your child's personal doctor show respect for what you had to say?

|                    | PCK Program N 2016 % |               |  |
|--------------------|----------------------|---------------|--|
| Never              | 0 0.                 | .0%           |  |
| ● Sometimes        | 11 2.                | .9%           |  |
|                    | 41 10.               | .8%           |  |
| Always     ■       | 327 86.              | .3%           |  |
| Total              | 379 100.             | .0%           |  |
| Not Answered       | 3                    |               |  |
| Reporting Category | Communication        | Communication |  |
| Achievement Score  | 97.1%                | 97.1%         |  |

Q20. Is your child able to talk with doctors about his or her health care?

|              | PCK Program |    |
|--------------|-------------|----|
|              | N 2016 %    |    |
| Yes          | 319 84.2    | 2% |
| No           | 60 15.8     | 3% |
| Total        | 379 100.0   | )% |
| Not Answered | 3           |    |

Q21. In the last 6 months, how often did your child's personal doctor explain things in a way that was easy for your child to understand?

|                    |      | Program<br>2016 % |  |
|--------------------|------|-------------------|--|
| Never              | 0    | 0.0%              |  |
| Sometimes          | 14   | 4.4%              |  |
| ● Usually          | 56   | 17.7%             |  |
| Always             | 246  | 77.8%             |  |
| Total              | 316  | 100.0%            |  |
| Not Answered       | 3    |                   |  |
| Reporting Category | Sing | Single Items      |  |
| Achievement Score  | 9.   | 5.6%              |  |

## Your Child's Personal Doctor (continued)

Q22. In the last 6 months, how often did your child's personal doctor spend enough time with your child?

|                    | P  | PCK Program N 2016 % |  |
|--------------------|----|----------------------|--|
| Never              |    | 6 1.6%               |  |
| Sometimes          | 2  | 28 7.4%              |  |
| ● Usually          | 7  | 75 19.8%             |  |
| Always             | 26 | 69 71.2%             |  |
| Total              | 37 | 78 100.0%            |  |
| Not Answered       |    | 4                    |  |
| Reporting Category | Co | Communication        |  |
| Achievement Score  |    | 91.0%                |  |

Q23. In the last 6 months, did your child's personal doctor talk with you about how your child is feeling, growing, or behaving?

|              | PCK Progra<br>N 2016 | m<br>% |
|--------------|----------------------|--------|
| Yes          | 323                  | 85.0%  |
| No           | 57                   | 15.0%  |
| Total        | 380                  | 100.0% |
| Not Answered | 2                    |        |

Q24. In the last 6 months, did your child get care from a doctor or other health provider besides his or her personal doctor?

|              | PCK Program N 2016 %   |
|--------------|------------------------|
| Yes          | 157 41.5 <sup>o</sup>  |
| No           | 221 58.5               |
| Total        | 378 100.0 <sup>o</sup> |
| Not Answered | 4                      |

Q25. In the last 6 months, how often did your child's personal doctor seem informed and up-to-date about the care your child got from these doctors or other health providers?

|                    | PCK Program  |        |
|--------------------|--------------|--------|
|                    | N            | 2016 % |
| ● Never            | 13           | 8.7%   |
| ● Sometimes        | 12           | 8.0%   |
| ○ Usually          | 45           | 30.0%  |
| Always             | 80           | 53.3%  |
| Total              | 150          | 100.0% |
| Not Answered       | 7            |        |
| Reporting Category | Single Items |        |
| Achievement Score  | 83.3%        |        |

### Your Child's Personal Doctor (continued)

Q26. Using any number from 0 to 10, where 0 is the worst personal doctor possible and 10 is the best personal doctor possible, what number would you use to rate your child's personal doctor?

|                                | PCK | Program          |  |  |
|--------------------------------|-----|------------------|--|--|
|                                |     | 016 <sup>%</sup> |  |  |
| Worst personal doctor possible | 1   | 0.2%             |  |  |
| 1                              | 0   | 0.0%             |  |  |
| 2                              | 1   | 0.2%             |  |  |
| 3                              | 1   | 0.2%             |  |  |
| 4                              | 2   | 0.4%             |  |  |
| 5                              | 5   | 1.0%             |  |  |
| 6                              | 16  | 3.2%             |  |  |
| 7                              | 33  | 6.7%             |  |  |
| )8                             | 69  | 13.9%            |  |  |
| 9                              | 98  | 19.8%            |  |  |
| Best personal doctor possible  | 269 | 54.3%            |  |  |
| Total                          | 495 | 100.0%           |  |  |
| Not Answered                   | 33  |                  |  |  |
| Reporting Category             | Ra  | Ratings          |  |  |
| Rating (8, 9 and 10)           | 88  | 3.1%             |  |  |

### Getting Health Care From Specialists

Q27. Specialists are doctors like surgeons, heart doctors, allergy doctors, skin doctors, and other doctors who specialize in one area of health care. In the last 6 months, did you make any appointments for your child to see a specialist?

|              | PCK Prog<br>N 2016 | PCK Program |  |
|--------------|--------------------|-------------|--|
| Yes          | 122                | 21.6%       |  |
| No           | 444                | 78.4%       |  |
| Total        | 566                | 100.0%      |  |
| Not Answered | 2                  |             |  |

Q28. In the last 6 months, how often did you get an appointment for your child to see a specialist as soon as you needed?

| Never              | N       | 2016                | %      |  |
|--------------------|---------|---------------------|--------|--|
| Never              |         |                     |        |  |
|                    |         | 2                   | 1.6%   |  |
| Sometimes          | 17      | 7                   | 13.9%  |  |
| Usually            | 34      | 4                   | 27.9%  |  |
| Always             | 69      | 9                   | 56.6%  |  |
| Total              | 122     | 2                   | 100.0% |  |
| Not Answered       | (       | 0                   |        |  |
| Reporting Category | Getting | Getting Needed Care |        |  |
| Achievement Score  |         | 84.4%               |        |  |

### Getting Health Care From Specialists (continued)

Q29. How many specialists has your child seen in the last 6 months?

|                       | PCK<br>N | Program<br>2016 <sup>%</sup> |
|-----------------------|----------|------------------------------|
| None                  | 1        | 0.8%                         |
| 1 specialist          | 95       | 78.5%                        |
| 2                     | 18       | 14.9%                        |
| 3                     | 5        | 4.1%                         |
| 4                     | 2        | 1.7%                         |
| 5 or more specialists | 0        | 0.0%                         |
| Total                 | 121      | 100.0%                       |
| Not Answered          | 1        |                              |

Q30. We want to know your rating of the specialist your child saw most often in the last 6 months. Using any number from 0 to 10, where 0 is the worst specialist possible and 10 is the best specialist possible, what number would you use to rate that specialist?

|                           | PCK Prog | ram    |
|---------------------------|----------|--------|
|                           | N 2016   | %      |
| Worst specialist possible | 0        | 0.0%   |
| 1                         | 0        | 0.0%   |
| 2                         | 0        | 0.0%   |
| 3                         | 0        | 0.0%   |
| 4                         | 0        | 0.0%   |
| 5                         | 2        | 1.7%   |
| 6                         | 4        | 3.4%   |
| 7                         | 5        | 4.2%   |
| 8                         | 21       | 17.6%  |
| 9                         | 20       | 16.8%  |
| Best specialist possible  | 67       | 56.3%  |
| Total                     | 119      | 100.0% |
| Not Answered              | 1        |        |
| Reporting Category        | Rating   | 3      |
| Rating (8, 9 and 10)      | 90.8%    | )      |

#### Your Child's Health Plan

Q31. In the last 6 months, did you get information or help from customer service at your child's health plan?

|              | PCK Progr<br>N 2016 | PCK Program N 2016 % |  |  |
|--------------|---------------------|----------------------|--|--|
| Yes          | 181                 | 32.4%                |  |  |
| No           | 377                 | 67.6%                |  |  |
| Total        | 558                 | 100.0%               |  |  |
| Not Answered | 10                  |                      |  |  |

### Your Child's Health Plan (continued)

Q32. In the last 6 months, how often did customer service at your child's health plan give you the information or help you needed?

|                    | P   | PCK Program      |        |
|--------------------|-----|------------------|--------|
|                    | N   | 2016             | %      |
| Never              |     | 5                | 2.9%   |
| ● Sometimes        | 3   | 31               | 17.9%  |
| ● Usually          | 4   | <b>1</b> 7       | 27.2%  |
| Always             | g   | 90               | 52.0%  |
| Total              | 17  | 73               | 100.0% |
| Not Answered       |     | 8                |        |
| Reporting Category | Cus | Customer Service |        |
| Achievement Score  |     | 79.2%            |        |

Q33. In the last 6 months, how often did customer service staff at your child's health plan treat you with courtesy and respect?

|                    | PCK Program N 2016 % |        |
|--------------------|----------------------|--------|
| Never              | 4                    | 2.3%   |
| ● Sometimes        | 15                   | 8.7%   |
| ● Usually          | 30                   | 17.3%  |
| Always             | 124                  | 71.7%  |
| Total              | 173                  | 100.0% |
| Not Answered       | 8                    |        |
| Reporting Category | Customer Service     |        |
| Achievement Score  | 89.0%                |        |

Q34. In the last 6 months, did your child's health plan give you any forms to fill out?

|              | P(<br>N | PCK Program N 2016 % |  |
|--------------|---------|----------------------|--|
| Yes          | 22      | 6 40.6%              |  |
| No           | 33      | 0 59.4%              |  |
| Total        | 55      | 6 100.0%             |  |
| Not Answered | 1       | 2                    |  |

### Your Child's Health Plan (continued)

PQ35. In the last 6 months, how often were the forms from your child's health plan easy to fill out? [NOTE: Response of 'Always' padded with Q34 = 'No', based on NCQA scoring guidelines.]

|                    | PCK Program  |        |
|--------------------|--------------|--------|
|                    | N            | 2016 % |
| ● Never            | 9            | 1.6%   |
| ● Sometimes        | 29           | 5.3%   |
| ● Usually          | 83           | 15.2%  |
| Always             | 426          | 77.9%  |
| Total              | 547          | 100.0% |
| Not Answered       | 9            | 1      |
| Reporting Category | Single Items |        |
| Achievement Score  |              | 93.1%  |

Q36. Using any number from 0 to 10, where 0 is the worst health plan possible and 10 is the best health plan possible, what number would you use to rate your child's health plan?

|                              | F | PCK Program |        |
|------------------------------|---|-------------|--------|
|                              | N | 2016        | %      |
| ● Worst health plan possible |   | 1           | 0.2%   |
| <b>●</b> 1                   |   | 1           | 0.2%   |
| 2                            |   | 0           | 0.0%   |
| <b>3</b>                     |   | 3           | 0.5%   |
| <b>4</b>                     |   | 2           | 0.4%   |
| <b>9</b> 5                   |   | 12          | 2.2%   |
| <b>6</b>                     |   | 15          | 2.7%   |
| <b>0</b> 7                   |   | 42          | 7.6%   |
| 8                            | 1 | 00          | 18.0%  |
| 9                            | 1 | 16          | 20.9%  |
| Best health plan possible    | 2 | :64         | 47.5%  |
| Total                        | 5 | 56          | 100.0% |
| Not Answered                 |   | 12          |        |
| Reporting Category           |   | Ratings     |        |
| Rating (8, 9 and 10)         |   | 86.3%       |        |
|                              |   |             |        |

### **About Your Child and You**

#### Q37. In general, how would you rate your child's overall health?

|                             |      | Program<br>016 % |  |
|-----------------------------|------|------------------|--|
| <ul><li>Excellent</li></ul> | 251  | 45.0%            |  |
| ● Very Good                 | 215  | 38.5%            |  |
| Good                        | 85   | 15.2%            |  |
| ● Fair                      | 7    | 1.3%             |  |
| ● <u>Poor</u>               | 0    | 0.0%             |  |
| Total                       | 558  | 100.0%           |  |
| Not Answered                | 10   |                  |  |
| Reporting Category          | Sing | Single Items     |  |
| Achievement Score           | 83   | 83.5%            |  |

#### Q38. In general, how would you rate your child's overall mental or emotional health?

| PCK Program  | PCh |                    |
|--------------|-----|--------------------|
| N 2016 %     | N   |                    |
| 318 56.5%    | 318 | Excellent          |
| 162 28.8%    | 162 | ● Very Good        |
| 66 11.7%     | 66  | Good               |
| 16 2.8%      | 16  | ● Fair             |
| 1 0.2%       | 1   | ● Poor             |
| 563 100.0%   | 563 | Total              |
| 5            | 5   | Not Answered       |
| Single Items | Sin | Reporting Category |
| 85.3%        | 3   | Achievement Score  |
|              |     | Achievement Score  |

#### Q39. What is your child's age?

|                      | PCK Program |                   |
|----------------------|-------------|-------------------|
|                      | N           | 2016 <sup>%</sup> |
| Less than 1 year old | 0           | 0.0%              |
| 1 to 2 years old     | 24          | 4.3%              |
| 3 to 4 years old     | 47          | 8.4%              |
| 5 to 7 years old     | 83          | 14.8%             |
| 8 to 10 years old    | 109         | 19.4%             |
| 11 to 13 years old   | 121         | 21.5%             |
| 14 to 19 years old   | 178         | 31.7%             |
| Total                | 562         | 100.0%            |
| Not Answered         | 6           |                   |

## About Your Child and You (continued)

#### Q40. Is your child male or female?

|              | PCK<br>N | PCK Program N 2016 % |  |
|--------------|----------|----------------------|--|
| Male         | 292      | 52.0%                |  |
| Female       | 269      | 48.0%                |  |
| Total        | 561      | 100.0%               |  |
| Not Answered | 7        |                      |  |

#### Q41. Is your child of Hispanic or Latino origin or descent?

|                            |     | Program<br>2016 % |
|----------------------------|-----|-------------------|
| Yes, Hispanic or Latino    | 146 | 26.2%             |
| No, Not Hispanic or Latino | 411 | 73.8%             |
| Total                      | 557 | 100.0%            |
| Not Answered               | 11  |                   |

#### Q42.1. What is your child's race? Response: White.

|              | PCK Pro | PCK Program N 2016 % |  |
|--------------|---------|----------------------|--|
| Yes          | 303     | 57.0%                |  |
| No           | 229     | 43.0%                |  |
| Total        | 532     | 100.0%               |  |
| Not Answered | 36      |                      |  |

#### Q42.2. What is your child's race? Response: Black or African-American.

|              | PCł<br>N | CProgram<br>2016 <sup>%</sup> |
|--------------|----------|-------------------------------|
| Yes          | 161      | 30.3%                         |
| No           | 371      | 69.7%                         |
| Total        | 532      | 100.0%                        |
| Not Answered | 36       |                               |

#### Q42.3. What is your child's race? Response: Asian.

|              | PC<br>N | PCK Program N 2016 % |  |
|--------------|---------|----------------------|--|
| Yes          | 36      | 6.8%                 |  |
| No           | 496     | 93.2%                |  |
| Total        | 532     | 2 100.0%             |  |
| Not Answered | 36      | 3                    |  |

### About Your Child and You (continued)

#### Q42.4. What is your child's race? Response: Native Hawaiian or other Pacific Islander.

|              | PCK Program N 2016 % |     |  |
|--------------|----------------------|-----|--|
| Yes          | 3 0.                 | .6% |  |
| No           | 529 99.              | .4% |  |
| Total        | 532 100.             | .0% |  |
| Not Answered | 36                   |     |  |

#### Q42.5. What is your child's race? Response: American Indian or Alaskan Native.

|              | PCK F | Program<br>116 % |
|--------------|-------|------------------|
| Yes          | 3     | 0.6%             |
| No           | 529   | 99.4%            |
| Total        | 532   | 100.0%           |
| Not Answered | 36    | ·                |

#### Q42.6. What is your child's race? Response: Other.

|              | PCK Prog<br>N 2016 | PCK Program N 2016 % |  |
|--------------|--------------------|----------------------|--|
| Yes          | 60                 | 11.3%                |  |
| No           | 472                | 88.7%                |  |
| Total        | 532                | 100.0%               |  |
| Not Answered | 36                 |                      |  |

#### Q43. What is your age?

|              | PCK Progr | PCK Program |  |
|--------------|-----------|-------------|--|
|              | N 2016    | %           |  |
| Under 18     | 21        | 3.8%        |  |
| 18 to 24     | 8         | 1.4%        |  |
| 25 to 34     | 128       | 22.9%       |  |
| 35 to 44     | 277       | 49.6%       |  |
| 45 to 54     | 102       | 18.3%       |  |
| 55 to 64     | 19        | 3.4%        |  |
| 65 to 74     | 2         | 0.4%        |  |
| 75 or older  | 1         | 0.2%        |  |
| Total        | 558       | 100.0%      |  |
| Not Answered | 10        |             |  |

## About Your Child and You (continued)

#### Q44. Are you male or female?

|              | PCK Program N 2016 % |      |
|--------------|----------------------|------|
| Male         | 95 11                | 7.0% |
| Female       | 464 83               | 3.0% |
| Total        | 559 100              | 0.0% |
| Not Answered | 9                    |      |

#### Q45. What is the highest grade or level of school that you have completed?

|                                       | PCK Pr | ٠,     |
|---------------------------------------|--------|--------|
|                                       | N 201  | 6 70   |
| 8th grade or less                     | 41     | 7.4%   |
| Some high school but did not graduate | 34     | 6.1%   |
| High school graduate or GED           | 142    | 25.7%  |
| Some college or 2-year degree         | 209    | 37.8%  |
| 4-year college graduate               | 82     | 14.8%  |
| More than 4-year college degree       | 45     | 8.1%   |
| Total                                 | 553    | 100.0% |
| Not Answered                          | 15     |        |

#### Q46. How are you related to the child?

|                         |     | Program |
|-------------------------|-----|---------|
| Mother or father        | 548 | 98.4%   |
| Grandparent             | 7   | 1.3%    |
| Aunt or uncle           | 0   | 0.0%    |
| Older brother or sister | 1   | 0.2%    |
| Other relative          | 0   | 0.0%    |
| Legal guardian          | 1   | 0.2%    |
| Someone else            | 0   | 0.0%    |
| Total                   | 557 | 100.0%  |
| Not Answered            | 11  |         |

#### Q47. Did someone help you complete this survey?

|              | PCK Prog<br>N 2016 | gram<br>% |
|--------------|--------------------|-----------|
| Yes          | 29                 | 7.6%      |
| No           | 353                | 92.4%     |
| Total        | 382                | 100.0%    |
| Not Answered | 3                  |           |

### About Your Child and You (continued)

#### Q48.1. How did that person help you? Response: Read the questions to me.

|              | PCK Progr<br>N 2016 | am<br>% |
|--------------|---------------------|---------|
| Yes          | 7                   | 24.1%   |
| No           | 22                  | 75.9%   |
| Total        | 29                  | 100.0%  |
| Not Answered | 3                   |         |

#### Q48.2. How did that person help you? Response: Wrote down the answers I gave.

|              | PC<br>N | K Program<br>2016 <sup>%</sup> |
|--------------|---------|--------------------------------|
| Yes          | 3       | 3 10.3%                        |
| No           | 26      | 89.7%                          |
| Total        | 29      | 100.0%                         |
| Not Answered | 3       | 3                              |

#### Q48.3. How did that person help you? Response: Answered the questions for me.

|              | PCK Pro<br>N 2016 |        |
|--------------|-------------------|--------|
| Yes          | 3                 | 10.3%  |
| No           | 26                | 89.7%  |
| Total        | 29                | 100.0% |
| Not Answered | 3                 |        |

#### Q48.4. How did that person help you? Response: Translated the questions into my language.

|              | PCK Program N 2016 % |     |
|--------------|----------------------|-----|
| Yes          | 22 75                | .9% |
| No           | 7 24                 | .1% |
| Total        | 29 100               | .0% |
| Not Answered | 3                    |     |

#### Q48.5. How did that person help you? Response: Helped in some other way.

|              | F | CK Progr<br>2016 | ram<br>% |
|--------------|---|------------------|----------|
| Yes          |   | 1                | 3.4%     |
| No           |   | 28               | 96.6%    |
| Total        |   | 29               | 100.0%   |
| Not Answered |   | 3                |          |

## **Custom Questions**

## **About You**

Q38a. Has your child had either a flu shot or flu spray in the nose since July 1, 2015?

|                    | PCK Program |               |
|--------------------|-------------|---------------|
|                    | N 2         | <u>016 % </u> |
| • Yes              | 222         | 41.4%         |
| ●No                | 314         | 58.6%         |
| ● Don't know       | 25          |               |
| Total              | 536         | 100.0%        |
| Not Answered       | 7           |               |
| Reporting Category | Sing        | le Items      |
| Achievement Score  | 4           | 1.4%          |





Your privacy is protected. The research staff will not share your personal information with anyone without your OK. Personally identifiable information will not be made public and will only be released in accordance with federal laws and regulations.

You may choose to answer this survey or not. If you choose not to, this will not affect the benefits your child gets. You may notice a number on the cover of this survey. This number is ONLY used to let us know if you returned your survey so we don't have to send you reminders.

If you want to know more about this study, please call 1-877-455-7161.

| CHDVEV | INSTRUCTIONS |
|--------|--------------|
| SULVEI |              |

➤ Please be sure to fill the response circle <u>completely</u>. Use only <u>black or blue ink</u> or <u>dark</u> <u>pencil</u> to complete the survey.

Correct Mark



Incorrect Marks







You are sometimes told to skip over some questions in the survey. When this happens you will see an arrow with a note that tells you what question to answer next, like this:

Yes

Yes → Go to Question 1

O No



START HERE



Please answer the questions for the child listed on the envelope. Please do not answer for any other children.

1. Our records show that your child is now in [Georgia Medicaid/PeachCare for Kids]. Is that right?

○ Yes → Go to Question 3

Harddladladlaadllad

O No

2. What is the name of your child's health plan? (Please print)

# YOUR CHILD'S HEALTH CARE IN THE LAST 6 MONTHS

These questions ask about your child's health care. Do <u>not</u> include care your child got when he or she stayed overnight in a hospital. Do <u>not</u> include the times your child went for dental care visits.

3. In the last 6 months, did your child have an illness, injury, or condition that needed care right away in a clinic, emergency room, or doctor's office?

O Yes

- O No → Go to Question 5
- 4. In the last 6 months, when your child needed care right away, how often did your child get care as soon as he or she needed?

O Never

- O Sometimes
- O Usually
- O Always
- 5. In the last 6 months, did you make any appointments for a <u>check-up or routine care</u> for your child at a doctor's office or clinic?

O Yes

- No → Go to Question 7
- 6. In the last 6 months, when you made an appointment for a <a href="check-up or routine care">check-up or routine care</a> for your child at a doctor's office or clinic, how often did you get an appointment as soon as your child needed?

O Never

O Sometimes

O Usually

O Always

7. In the last 6 months, <u>not</u> counting the times your child went to an emergency room, how many times did he or she go to a doctor's office or clinic to get health care?

O None → Go to Question 15

- O 1 time
- 0 2
- 0 3
- O 4 O 5 to 9
- O 10 or more times
- 8. In the last 6 months, did you and your child's doctor or other health provider talk about specific things you could do to prevent illness in your child?
  - O Yes
  - O No
- 9. In the last 6 months, did you and your child's doctor or other health provider talk about starting or stopping a prescription medicine for your child?

O Yes

O No → Go to Question 13

10. Did you and a doctor or other health provider talk about the reasons you might want your child to take a medicine?

- O Yes
- O No

11. Did you and a doctor or other health provider talk about the reasons you might <u>not</u> want your child to take a medicine?

- O Yes
- O No

| <ul><li>12. When you talked about your child starting or stopping a prescription medicine, did a doctor or other health provider ask you what you thought was best for your child?</li><li>Yes</li></ul> |  | 16. | In the last 6 months, how many times did your child visit his or her personal doctor for care?   |
|--|--|-----|--|
|  |  |     | <ul> <li>O None → Go to Question 26</li> <li>O 1 time</li> <li>O 2</li> </ul>  |
|  | O No   |     | O 3<br>O 4   |
| 13.  | Using any number from 0 to 10, where 0 is the worst health care possible and 10 is the best health care  |     | <ul><li>5 to 9</li><li>10 or more times</li></ul>  |
|  | possible, what number would you use to rate all your child's health care in the last 6 months?   | 17. | In the last 6 months, how often did<br>your child's personal doctor explain<br>things about your child's health in a<br>way that was easy to understand? |
|  | O O O O O O O O O O O O O O O O O O O  |     | <ul><li>Never</li><li>Sometimes</li><li>Usually</li><li>Always</li></ul>   |
| 14.  | In the last 6 months, how often was it easy to get the care, tests, or treatment your child needed?  | 18. | In the last 6 months, how often did your child's personal doctor listen carefully to you?  |
|  | <ul><li>Never</li><li>Sometimes</li><li>Usually</li><li>Always</li></ul>   |     | <ul><li>O Never</li><li>O Sometimes</li><li>O Usually</li><li>O Always</li></ul>   |
| YOU  | JR CHILD'S PERSONAL DOCTOR   | 19. | In the last 6 months, how often did<br>your child's personal doctor show<br>respect for what you had to say?   |
| 15.  | A personal doctor is the one your child would see if he or she needs a checkup, has a health problem or gets sick or hurt. Does your child have a personal doctor? |     | <ul><li>Never</li><li>Sometimes</li><li>Usually</li><li>Always</li></ul>   |
|  | <ul><li>○ Yes</li><li>○ No → Go to Question 27</li></ul>   | 20. | Is your child able to talk with doctors about his or her health care?  |
|  |  |     | <ul><li>O Yes</li><li>O No → Go to Question 22</li></ul>   |

| •   |   |  |
|-----|---|--|
| 21. | In the last 6 months, how often did your child's personal doctor explain things in a way that was easy for your child to understand?  O Never O Sometimes O Usually O Always  In the last 6 months, how often did your child's personal doctor spend enough time with your child? | <ul> <li>26. Using any number from 0 to 10, where 0 is the worst personal doctor possible and 10 is the best personal doctor possible, what number would you use to rate your child's personal doctor?</li> <li>OOOOOOOOOOOOOOOOOOOOOOOOOOOOOOOOOOOO</li></ul> |
|     | <ul><li>Never</li><li>Sometimes</li><li>Usually</li></ul>   | GETTING HEALTH CARE FROM SPECIALISTS   |
| 23. | O Always  In the last 6 months, did your child's personal doctor talk with you about how your child is feeling, growing, or behaving?   | When you answer the next questions, do not include dental visits or care your child got when he or she stayed overnight in a hospital.   |
|     | O Yes<br>O No   | 27. Specialists are doctors like surgeons, heart doctors, allergy doctors, skin doctors, and other doctors who   |
| 24. | the last 6 months, did your child et care from a doctor or other health rovider besides his or her personal octor?  | specialize in one area of health care.  In the last 6 months, did you make any appointments for your child to see a specialist?  |
|     | <ul><li>O Yes</li><li>O No → Go to Question 26</li></ul>  | <ul><li>○ Yes</li><li>○ No → Go to Question 31</li></ul>   |
|     | the last 6 months, how often did our child's personal doctor seem formed and up-to-date about the are your child got from these octors or other health providers?   | 28. In the last 6 months, how often did you get an appointment for your child to see a specialist as soon as you needed?   |
|     | <ul><li>Never</li><li>Sometimes</li><li>Usually</li><li>Always</li></ul>  | <ul><li>Never</li><li>Sometimes</li><li>Usually</li><li>Always</li></ul>   |

| 29. | How many specialists has your child seen in the last 6 months?  ○ None → Go to Question 31  ○ 1 specialist  ○ 2  ○ 3  ○ 4  ○ 5 or more specialists  | 33. | In the last 6 months, how often did customer service staff at your child's health plan treat you with courtesy and respect?  O Never O Sometimes O Usually O Always  |
|-----|---|-----|--|
| 30. | We want to know your rating of the specialist your child saw most often in the last 6 months. Using any number from 0 to 10, where 0 is the worst specialist possible and 10 is the best specialist possible, what number would you use to rate that specialist?  OOOOOOOOOOOOOOOOOOOOOOOOOOOOOOOOOOO |     | In the last 6 months, did your child's health plan give you any forms to fill out?  ○ Yes ○ No → Go to Question 36  In the last 6 months, how often were the forms from your child's health plan easy to fill out?  ○ Never ○ Sometimes ○ Usually ○ Always |
| The | YOUR CHILD'S HEALTH PLAN The next questions ask about your experience with your child's health plan.  31. In the last 6 months, did you get information or help from customer   |     | Using any number from 0 to 10, where 0 is the worst health plan possible and 10 is the best health plan possible, what number would you use to rate your child's health plan?  OOOOOOOOOOOOOOOOOOOOOOOOOOOOOOOOOOO   |
| 32. | service at your child's health plan?  ○ Yes ○ No → Go to Question 34  In the last 6 months, how often did customer service at your child's health plan give you the information or help you needed?  ○ Never ○ Sometimes ○ Usually  |     | Worst Best Health Plan Health Plan Possible Possible  BOUT YOUR CHILD AND YOU  In general, how would you rate your child's overall health?  © Excellent © Very good © Good   |
|     | O Always  |     | O Fair<br>O Poor   |

## 38. In general, how would you rate your child's overall mental or emotional health? O Excellent

- O Very good
- O Good
- O Fair
- O Poor

### 38a. Has your child had either a flu shot or flu spray in the nose since July 1, 2015?

- O Yes
- O No
- O Don't know

### 39. What is your child's age?

- O Less than 1 year old
- YEARS OLD (write in)

### 40. Is your child male or female?

- O Male
- O Female

### 41. Is your child of Hispanic or Latino origin or descent?

- O Yes, Hispanic or Latino
- O No, Not Hispanic or Latino

#### 42. What is your child's race? Mark one or more.

- O White
- O Black or African-American
- O Asian
- O Native Hawaiian or other Pacific Islander
- O American Indian or Alaska Native
- O Other

### 43. What is your age?

- O Under 18
- O 18 to 24
- O 25 to 34
- O 35 to 44
- O 45 to 54
- O 55 to 64
- O 65 to 74
- O 75 or older

### 44. Are you male or female?

- O Male
- O Female

### 45. What is the highest grade or level of school that you have completed?

- O 8th grade or less
- O Some high school, but did not graduate
- O High school graduate or GED
- O Some college or 2-year degree
- O 4-year college graduate
- O More than 4-year college degree

### 46. How are you related to the child?

- O Mother or father
- O Grandparent
- O Aunt or uncle
- O Older brother or sister
- O Other relative
- O Legal guardian
- O Someone else

#### 47. Did someone help you complete this survey?


- Yes → Go to Question 48
- No → Thank you. Please return the completed survey in the postage-paid envelope.

- 48. How did that person help you? Mark one or more.
  - O Read the questions to me
  - O Wrote down the answers I gave
  - O Answered the questions for me
  - O Translated the questions into my language
  - O Helped in some other way

Thanks again for taking the time to complete this survey! Your answers are greatly appreciated.

When you are done, please use the enclosed prepaid envelope to mail the survey to:

DataStat, 3975 Research Park Drive, Ann Arbor, MI 48108



Harldhalladadadadd 80